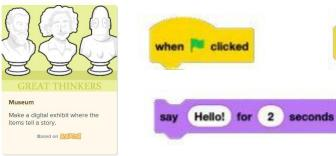
Creative Coding in BrainPOP Jr.

Goals:

- Open Creative Coding button from BrainPOP Jr.
- Create a museum that includes 3 facts
- Add 3 Sprites (images)
 - Include sound block
 - o Include say
- Understand commands that make information appear
- Save all work

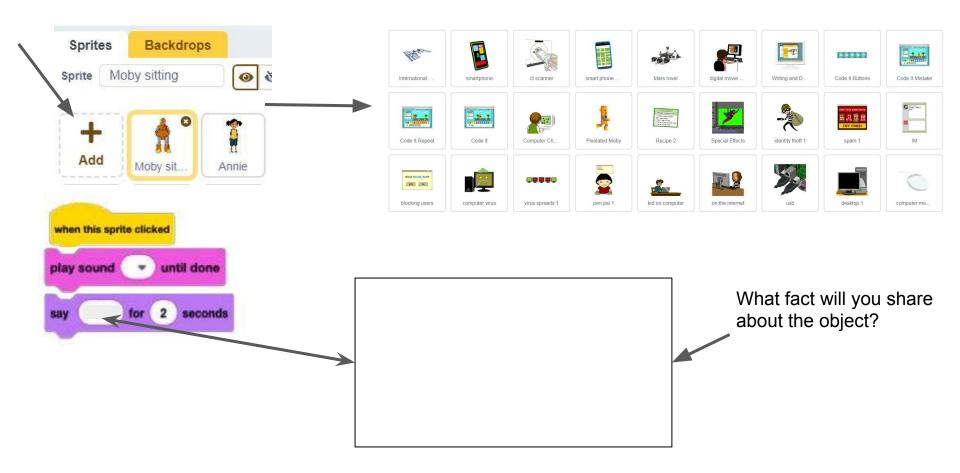
Buttons and Blocks you will need:








To add a "sprite" (object) and fact



To add a "sprite" (object) and fact



To add a "sprite" (object) and fact

